275 TECHNOLOGY DRIVE

SOUTHPOINTE'S FIRST **FULL-SCALE** RENOVATION PROJECT!



BUILDING INFORMATION

Total Building Size: 107,872 RSF

Availability:

- First Floor: Approximately 7,000 RSF - 54,000 RSF
- Second Floor: Approximately 17,000 RSF

Parking: 4/1,000 RSF

- ±7,000 RSF first floor spec suite with furniture and direct entry – available 1/1/2021
- Loading dock
- > Full building generator
- Situated at the highest point in the park, with unmatched views and visibility from I-79

NEWEST TENANT:

40,000 RSF ON 2ND FLOOR



BUILDING UPGRADES


ELEVATOR

 NEW ROOF
 NEW TENANT FITNESS CENTER

 NEW BUILDING MECHANICALS
 NEW OUTDOOR AMENITY AREA WITH FREE WI-FI, SOFT SEATING AND SPORT COURT

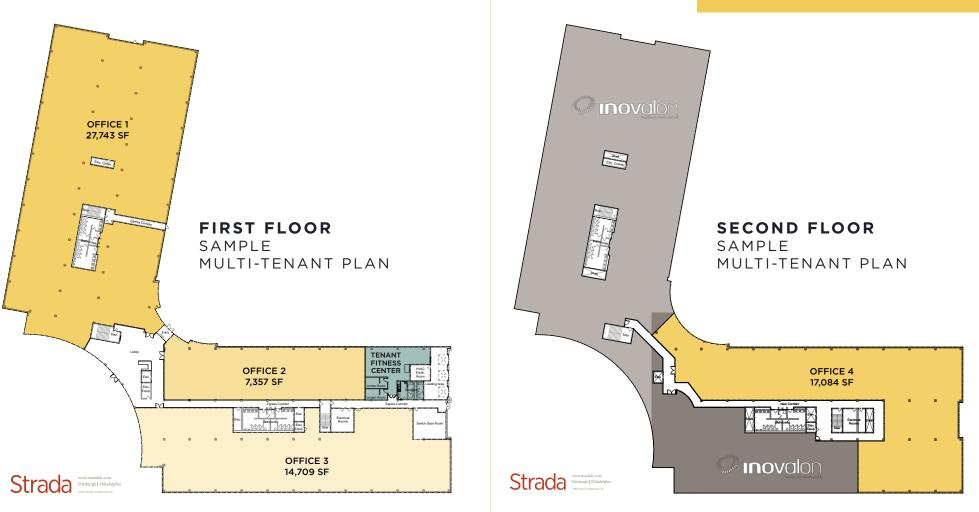
 NEW BUILDING LOBBY AND COMMON AREAS
 UPGRADED PARKING FIELD

NEW BUILDING LOBBY AND COMMON AREAS



COMMON AREAS FEATURE COLLABORATION SPACES AND ACCESS TO OUTDOOR PATIO

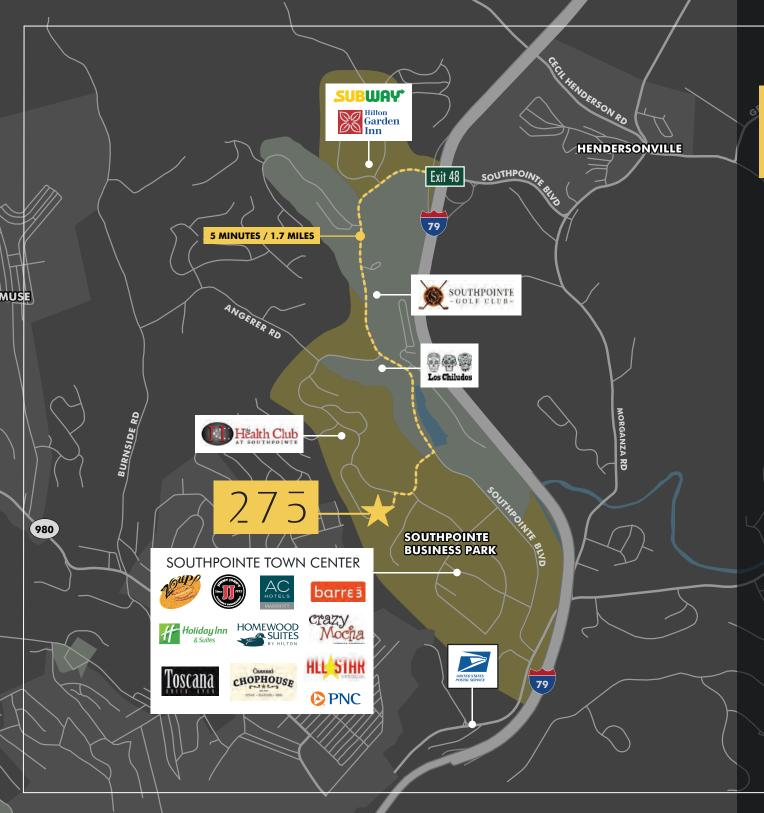
FLOOR PLANS



AVAILABILITY:

OFFICE 1: 27,743 SF OFFICE 2: 7,357 SF OFFICE 3: 14,709 SF

AVAILABILITY: OFFICE 4: 17,084 SF



TECHNOLOGY DRIVE

 \frown

CARMINE DILUCENTE

T 412 394 9828 carmine.dilucente@cbre.com

CBRE

M&JWILKOW

© 2021 CBRE, Inc. All rights reserved. This information has been obtained from sources believed reliable, but has not been verified for accuracy or completeness. Any projections, opinions, or estimates are subject to uncertainty. The information may not represent the current or future performance of the property. You and your advisors should conduct a careful, independent investigation of the property and verify all information. Any reliance on this information is solely at your own risk. CBRE and the CBRE logo are service marks of CBRE, Inc. and/or its affiliated or related companies in the United States and other countries. All other marks displayed on this document are the property of their respective owners. Photos herein are the property of their respective owners and use of these images without the express written consent of the owner is prohibited.